

DS-1258ZJ

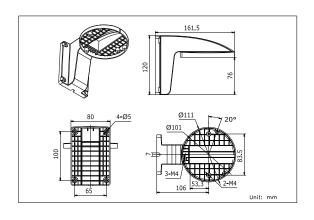
Wall mount for indoor cameras



Features:

- Good toughness and strength
- With wire outlet(s)
- Coordination with small and nice appearance

Dimension:



Order model:

DS-1258ZJ

Parameters

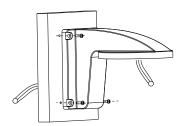
Model	DS-1258ZJ
Parameters	Indoor wall mount
Color	Hik white
Feature	Suitable for mini dome or dome camera
Material	Plastic
Dimension	111 × 120 × 161.5 mm
Weight	113 g (0.25 lb.)

Notice:

- Pay attention to the application range when select bracket
- Pay attention to the color matching when select bracket
- The bracket should be installed on flat wall
- The wall must be capable of supporting more than 3 times the total load of the camera and the mount.
- The maximum load capacity of the mount is 2.0 kg

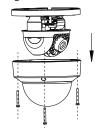
Installation steps:

Select suitable wall to install the bracket and wire.



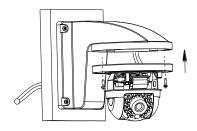
Notice: "A" stands for the lock screw

6 Loosen the tightening screw and take down the housing.

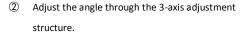


(6) Install the housing and lock the screws.

6 Install the dome core to the gang box, wire and lock the screw.



7 Finish the installation.





Remark: Appearance of Installation steps is for reference only